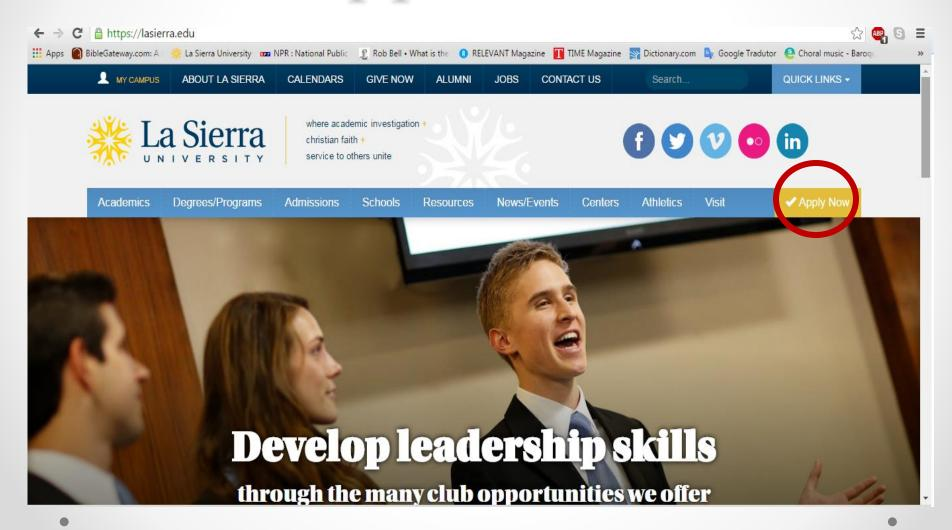
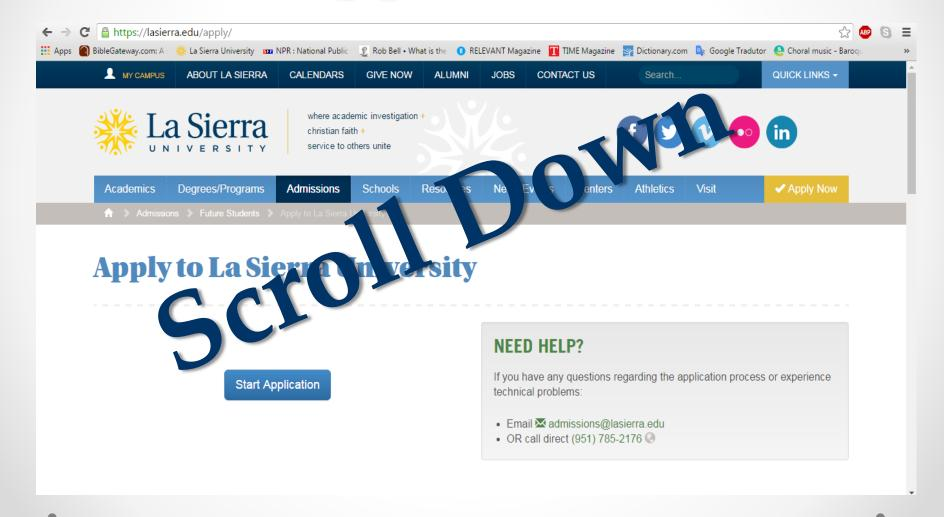
How to complete an application online?



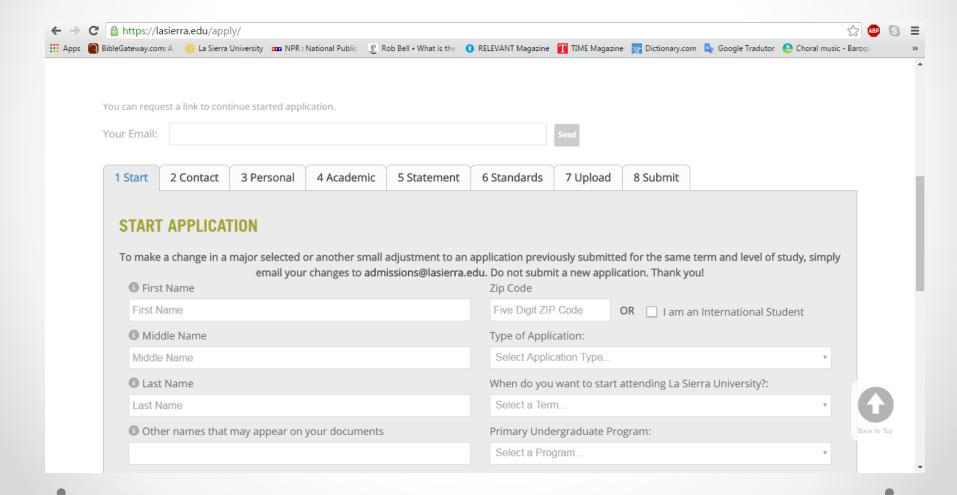
Application



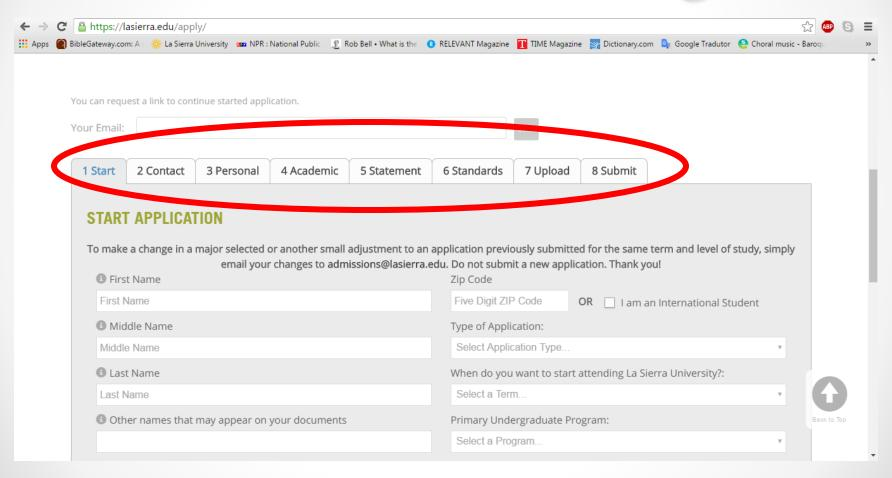
Application



Application



Fill in Tabs 1 through 8



Tab 1 - Start

- First Name As it appears on your passport
- Middle Name As it appears on your passport
- Last Name As it appears on your passport
- Other Names (that you might have on other documents)
- Email address (confirm it)
- Phone number (select I opt out)
- Zip code select International student (please do not select International student if you are: DACA, AB540, Permanent Resident)
- Select application type
- Select Term (Fall, Winter, Spring)

Tab 2 - Contact

- Current Mailing Address Where you are living now
- Parents/ Guardian Name and Address Address of your Home Country
- If you selected that you are an International Student, you will see my contact information



Enrollment Counselor

Sara Raquel Costa Pinto da Silva 951.785.2424 scostapi@lasierra.edu

Enrollment Office main line: 951.785.2000

 (please go back to tab 1do and deselect International student if you are: DACA, AB540, Permanent Resident)

Tab 3 – Personal

- Gender (Male or Female)
- Marital Status (single or Married)
- Religion choose the one you identify with (If you do not have a specific religion choose No religion or No Affiliation)
- Ethnicity (Hispanic/Latino or Not Hispanic/Latino)
- Race select one or more
- Date of birth Month/ Day/ Year (ex. 03/25/1993)
- Country of birth where you were born
- Citizenship Choose Non US Citizen

Tab 3 – Personal

- Are you a US Permanent Resident?
 - Yes (If you have a Green Card)
 - o No
- Social Security Number (only if you have one usually for students that already worked in the US)
- Visa Status If you have a visa choose the type, if you do not have one, please select No Visa

Tab 4 - Academic

- Secondary School Attended
 - Secondary School transcript [last 3 years] including courses/subjects and grades/marks earned along with dates of attendance and graduation. Original language and translation in English.
 - Graduation Certificate from Senior Middle School (Diploma with the date of graduation). Original Language and translation in English.
- Colleges and Universities Attended (If applicable)
 - Transcripts from all colleges and universities (post-secondary institutions) attended showing subjects and marks earned.
 Original Language and translation in English.

Tab 5 - Statement

- Personal statement
 - you can submit your personal statement now or later. If you wish to submit your personal statement at a later time, do so by emailing it to admissions@lasierra.edu.

Tab 6 - Standards

- Please answer all questions as honestly as possible
- If you answer YES to some of these questions, it might require you to give an explanation. Please explain why you answered yes.

Tab 7 - Upload

- If you want to upload copies of your academic/ personal documents you can.
- ALL ACADEMIC DOCUMENTS UPLOADED HERE OR SENT VIA EMAIL WILL BE CONSIDERED <u>UNOFFICIAL</u> <u>DOCUMENTS</u>
 - Unofficial copies of transcripts and academic documents can be used for the initial review and acceptance. Official transcripts and academic documents must be in our office BEFORE a student will be allowed to register for the first quarter.
 - o In order to be considered official by La Sierra University, all transcripts and academic documents must be mailed directly to the Office of Admissions of La Sierra University from the school or issuing authority. The official documents must be presented in the native language and accompanied by an English translation if applicable.

Tab 8

